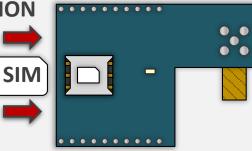
iGATE 1200

- GSM Gate Opener



SIM ORIENTATION

the system is switched OFF when adding or removing your SIM card and its orientation is correct.



CONNECTION TO NETWORK



MODEM LED

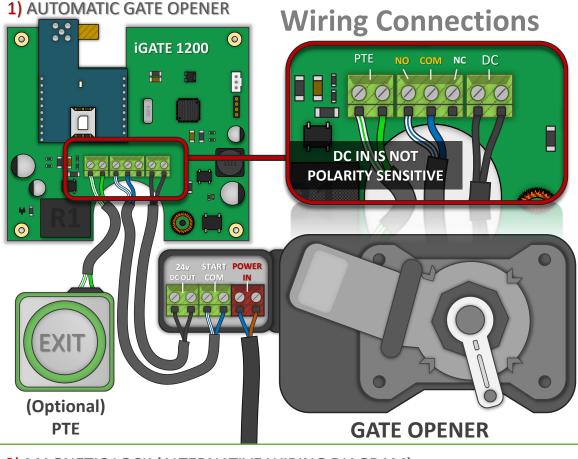
4G: Quick Flashing = Standby | Constant ON/OFF = Searching

2G: Slow Flashing = Standby | Quick Flashing= Searching

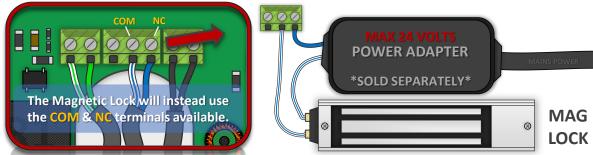
| Commands | SMS Strings (no spaces) |
|--------------------------------|---|
| Check Signal Level | *20# |
| Check Stored Numbers | *21# |
| Check Relay Status | *22# |
| Add Caller ID Number | 9999#72 <u>TELNUMBER</u> # |
| Delete Caller ID Number | 9999#73 <u>TELNUMBER</u> # |
| Delete ALL Caller ID Numbers | 9999#73*# |
| Program Open Mode* | 9999#75 <u>?</u> # Default : 0 Enable : 1 |
| Program Service Call Number* | 9999#77 <u>TELNUMBER</u> # |
| Trigger Relay | 1234#1# |
| Latch Relay | 1234#2# |
| Unlatch Relay | 1234#3# |
| Change Programming Passcode | 9999#01 <u>????</u> # Default : 9999 |
| Change Access Control Passcode | 9999#02 <u>???</u> # Default : 1234 |
| Change Relay Time | 9999#50 <u>?</u> # ? = Time in seconds |
| Factory Reset to Default Setup | 9999#999# |

*Open Mode = Allow ANY number to open gate/door.

*Service Call Number = *iGate* will call this number every 30 days to avoid SIM card from being deactivated.



2) MAGNETIC LOCK (ALTERNATIVE WIRING DIAGRAM)



iGATE 1200 - GSM Gate Opener



STILL HAVING TROUBLE? Find all of our support options such as Web Chat, Full Manuals, Customer Helpline and more on our website: WWW.AESGLOBALONLINE.COM

